LM Restaurants Ad Request Portal Instruction



The LM Restaurants Employment Ad Request Portal is a partnership with Self Opportunity, Inc.

This instructional white page will guide you through the ad requesting process on the LM Restaurants Ad Request Portal.

Start by going to www.postmy.jobs/lmrest, you will see the header shown above in this document.

The site is broken down into three main sections:

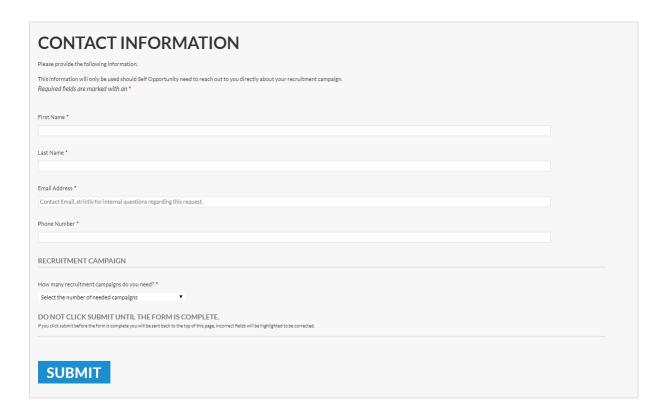
- Concept Ad Copies
- Contact Information
- Job Posting Package

Concept Ad Copies is the first section of the site. This section is displays the approved ad templates for each restaurant concept that will be used to post your advertisement(s). *(Shown Below)* Clicking a button allows you to see all the positions ad copies in more detail.

CONCEPT AD COPIES



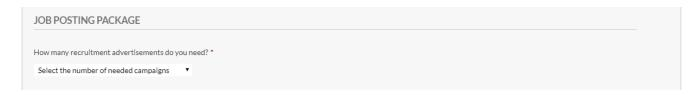
Contact Information is a required section of the ad request portal for the Self Opportunity team to have a way to contact the requester should there be any questions regarding the request after submission. *(Shown Below)*



Do not click submit until all of your campaigns are completely filled out. If you click submit before all the required boxes are filled, the request will not go through and you will be returned to the top of the page.

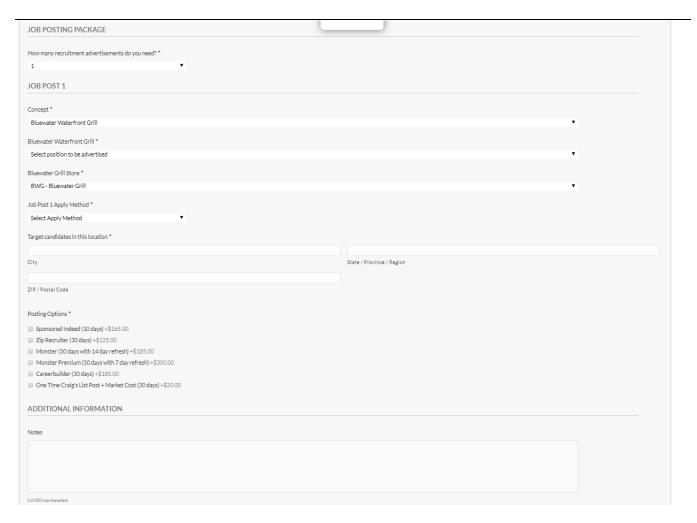
*NOTE: The information submitted in this section is strictly for internal questions regarding this request.

Job Posting Package. This section has the ability to hold up to three separate ad requests.



Use the dropdown menu under 'How many recruitment advertisements do you need?' to choose the number of requests you will submit.

After selecting the number of advertisements needed an equal number of forms will populate. ie: if '1' is selected only one form will populate, selecting '2' will generate Job post 1 and Job post 2 forms, and '3' for three job postings. (Shown Below)



'Select concept to be advertised' is a drop down menu where you select which restaurant concept you are advertising for.

'Select position to be advertised' is a drop down menu where you select which position or comb positions to be advertised.

'Choose a Store' is required for billing reference. Should you be advertising for a group of stores in close radius to one another simply choose one, the others may be listed in the 'Notes' section at the bottom of the form if needed. The store number will not be referenced in the ad copy.

'Select Apply Method' Use this drop down menu to choose if the campaign will have either an 'Email' or 'Career Site' call to action, a corresponding field will populate to receive the call to action.

Note: Traditionally we see a larger applicant flow for an email call to action but a career site call to action is and option.

Additionally, if 'Email' is selected, you may enter multiple emails to receive applications. Separate with a semicolon. If 'Career Site' is selected it's advised that you provide a link that guides the potential candidate as far into the apply process as possible to avoid candidate drop off.

'Target candidates in this location' is a group of fields; 'City' 'State' 'Zip/Postal Code' to be used as the location where the ads are placed.

If you are advertising for a group of stores, pick a central Zip Code or a location where you would expect your target candidates to live.

'Posting Options' Choose any combination of options below

Sponsored Indeed (10 days) +\$165.00

Zip Recruiter (30 days) +\$125.00

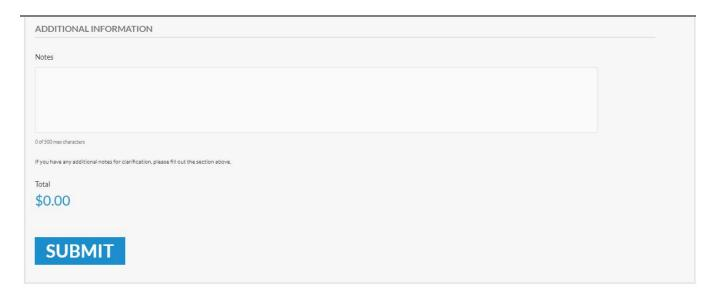
Monster (30 days with 14 day refresh) +\$185.00

Monster Premium (30 days with 7 day refresh) +\$300.00

Careerbuilder (30 days) +\$185.00

One Time Craig's List Post + Market Cost (30 days) +\$20.00

If a select seems off for any reason or if after submitting we see that you campaign might be more successful we may reach out to discuss the options, if at that time you stick you your choices we will move forward. We do not consider this form a one way communication and periodically make suggestions to improve your campaigns success.



'Notes' the last section of the form is used to communicate any information that was not already communicated via the form.

'**Total'** Regardless of the number of campaigns you select the grand total of all selected posting options will appear in blue here.

Once you have completed the form and are satisfied, click the **'SUBMIT'** button to send your request to Self Opportunity to be processed.

You will receive a confirmation email of your request to the email entered into the 'Contact Email' field at the beginning of the form and you will be redirected to this page.

Thank you for your recent ad request.

Your request for a posting has been received. If you have any questions, please contact us at Brad@selfopportunity.com, Brian@selfopportunity.com or call us at 800 594 7036.

Thank you,

Self Opportunity, Inc.



Questions or comments?

Please contact Brian Medina at 800 594 7036 or by email at brian@selfooportunity.com

Converight, All Rights Reserve